

MULTICHANNEL CONTROL CENTER

*CX-260* 

● 2-channel/6-channel compatible ● Current feedback principle ensures superb high-range phase characteristics ● 6 totally separate modular line amplifiers ● 6 separate preset level controls ● High-quality six-gang volume control ● Mixdown function ● Logic-controlled relays for shortest signal paths ● Option boards allow digital input





Build the high-end home theater of your dreams — 2-channel/6-channel compatible preamplifier features 6-channel (5.1ch) analog inputs/outputs. Six entirely separate line amplifiers and six preset level controls, high-quality 6-gang volume control. Mixdown function. In two-channel mode, six line amplifiers are connected in triple parallel MCS configuration.

The CX-260/PX-600 is the long-awaited preamplifier/power amplifier combination from Accuphase designed from the ground up for multichannel surround systems that aim for absolute top quality in picture and in sound. These two products will allow the true audiophile to build a home theater that provides audiovisual enjoyment without making any sacrifices when it comes to sonic accuracy.

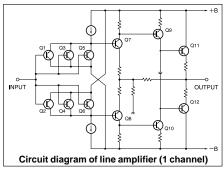
Accuphase's extensive experience in the realm of pure audio is in evidence everywhere in the CX-260/PX-600. The no-compromise Accuphase approach is applied here not only to two-channel stereo but also to multi-channel operation that brings the excitement of a concert hall and the thrill of a movie theater right into the living room. The amazingly realistic sound stage that can be created with these components goes far beyond the limitations of conventional surround sound. Music playback in stereo sounds more alive and realistic than ever, and surround sources acquire an additional dimension of scale and natural authority. Discover a new world where sound and image blend to form a home theater environment with true high-end performance.

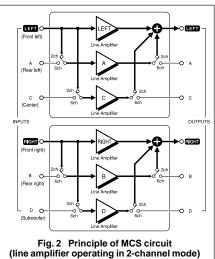
#### Control center compatible with 2-channel/ 6-channel operation

Besides conventional 2-channel stereo, the Control Center CX-260 allows input of a 6-channel (5.1ch) analog signal as supplied for example by a DVD player with digital decoder or other processor. Two input groups named LINE 1 and 2 are provided, with six balanced and six unbalanced connectors each. The six-gang main volume control adjusts all channels in one action, but in addition, six individual level controls are also provided. This is possible because the CX-260 has six separate line amplifier circuits and balanced output stages.

Six discrete line amplifiers designed for optimum sound. MCS configuration in stereo mode further improves sound quality.

The CX-260 has six line amplifiers that employ a





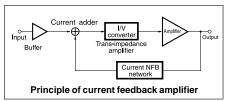
pure complementary push-pull configuration and are built with hand-selected discrete parts. For minimum noise, three input devices are used in parallel.

When the unit is operating in two-channel mode, the six line amplifiers are connected in a triple parallel MCS (Multiple Circuit Summing-up) configuration, as shown in Figure 2. By adding the performance advantages of each circuit, S/N ratio, distortion and other important parameters are

further improved, resulting in a stereo amplifier with even better characteristics.

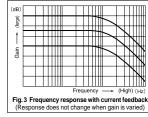
# Current feedback circuit topology prevents phase shifts

The CX-260 uses the signal current rather than the more conventionally used voltage for feedback. The impedance at the current feedback point is kept very low, which means that there is almost no phase shift. Phase compensation via negative



feedback can therefore be kept to a minimum, resulting in excellent transient response and

superb sonic transparency. Figure 3 shows frequency response for different gain settings of the current feedback amplifier. The graphs

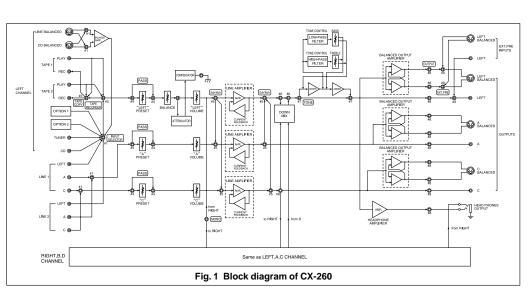


demonstrate that response remains uniform over a wide range.

### Modular construction and separate power transformers for left and right channel

The line amplifiers and balanced output amplifiers of the six channels are housed in separate modules. Including other units such as unbalanced input stages and mixdown circuitry, the CX-260 has a total of 16 modules neatly arranged on a motherboard. On the power supply side, entirely separate transformers and filtering capacitors for





the left and right channel result in a true twin-mono design. A wide-band, I o w - impedance power supply circuit is integrated in



Supplied remote commander RC-20

allows volume adjustment and

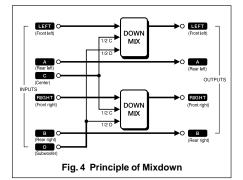
program source selection

each modular unit, to thoroughly prevent the possibility of unwanted interaction between amplifier stages.

### Mixdown function allows 4-channel playback of 6-channel sources

A special function called "mixdown" lets you

combine the six channels of a 5.1ch source into four channels for playback. As shown in Figure 4, the center channel and subwoofer signals of the



six-channel source are mixed into the left and right front channels, resulting in a 4-channel arrangement with two front and two rear channels. This is useful for example when the placement of the monitor or screen makes it difficult to position a center speaker, or when the design of the room is not suitable for a subwoofer. Thanks to the mixdown function, you can still enjoy 5.1ch surround program sources in such cases.

 Line amplifiers, mixdown circuit, balanced input/output amplifiers and other modules neatly arranged on PCB motherboard

(total 16 modules)


#### Individual level controls for all channels

Separate controls for each of the six channels make it easy to fine-adjust the balance between speakers.

Control turned fullyclockwise (max.) : 0 dB Center click-stop : -6 dB Control turned fully counterclockwise (min.) :  $-\infty$ 

Once the levels for the channels have been preset, the master volume control that operates on all six channels together can be used to adjust the listening volume. It is also possible to bypass the preset controls altogether simply by pushing a switch. In 2-channel mode, the controls are bypassed by default.


## Using an external preamplifier for stereo playback



High-reliability, high-quality parts

#### Other features and functions

- Supplied remote commander allows volume adjustment and source selection
- Dedicated headphone amplifier for optimum sound
- Tone controls with summing active filters for pure sound
- Balanced output circuitry with bridged feedback
- Logic-controlled relays for program source switching ensure pure sound and long service life
- High-quality six-gang volume control



### **Option Boards**

Three kinds of options boards are available which can be installed in rear-panel slots.

- All option board inputs are for 2-channel playback.
- The DAC-10 cannot be used in the models E-407, E-406V, E-306V, E-211 and C-265.
- The Analog Disc Input Board AD-9 and the Line Input Board LINE-9 can also be used.



Frequency Response

Input Sensitivity,

Rated Output,

Gain

Attenuator

Weight

Headphones Jack

Power Requirements

Power Consumption

Maximum Dimensions

Supplied Remote Commander RC-20

Input Impedance

**Output Impedance** 

Signal-to-Noise Ratio

 Loudness Compensation Tone Controls

#### **Digital Input Board**

MDS (Multi Delta Sigma) D/A converter.

Coaxial and optical fiber inputs.

High-quality reproduction of digital music signal from CD/DVD player, DAT, MD (sampling frequency 32 - 96 kHz, 24 bits).

#### **Analog Disc Input Board**

High-performance, high-gain equalizer for faithful playback of analog records.

Internal DIP switches allow MM/MC selection, MC input impedance selection, and subsonic filter on/off switching.

Gain: Input impedance: 36 dB MM 47 kilohms

62 dB Input impedance: 10/30/100 ohms, switchable

#### **Line Input Board**

Guaranteed specifications are measured according to EIA standard RS-490.

Input

BALANCED

TAPE REC

Input

UNBALANCED (2ch)

UNBALANCED (6ch)

BALANCED

TAPE REC:

TAPE REC:

+6 dB (100 Hz)

TREBLE: 3 kHz

● Maximum Load Impedance BALANCED/UNBALANCED OUTPUT:

BASS:

-20 dB

25 watts

Width

Height

Depth

Weight:

● Maximum Output Level (0.005% THD, 20 - 20,000 Hz)

UNBALANCED

■ Total Harmonic Distortion (for all inputs) 0.005%

3 - 300,000 Hz 20 - 20,000 Hz

**CX-260 Guaranteed Specifications** 

BALANCED/UNBALANCED INPUT

LINE-10

Input impedance

40 k Ω

10 k Ω

50 ohms

Residual

1.2 μV

1.2 μV

1.7 μV

200 ohms

DAC-10

This option board provides an additional set of conventional line inputs which can be used to connect a CD player, tuner, or other component with analog output.

-3.0 dB

+0 -0.2 dB

Sensitivity

Input shorted, IHF-A weighting

BALANCED/UNBALANCED INPUT → BALANCED/UNBALANCED OUTPUT: 18 dB

±10 dB (50 Hz)

±10 dB (20 kHz)

AC120 V/230 V (Voltage as indicated on rear panel), 50/60 Hz

3 V DC (IEC R6 batteries x 2)

55 mm (2-3/16") (width) 194 mm (11/16") (height)

18 mm (7-5/8") (depth)

100 g (including batteries)

For 0.5 V output

252 mV

S/N ratio at rated inpu

96 dB

5.0 V

5.0 V

600 Ω

10 kΩ

63 mV

63 m\

For rated output

EIA S/N

106 dB

119 dB

252 mV

252 mV

BALANCED/UNBALANCED OUTPUT

BALANCED/UNBALANCED OUTPUT:

BALANCED/UNBALANCED INPUT → REC OUTPUT:

Turnover frequency and adjustment range

475 mm (18-11/16")

405 mm (15-15/16")

Remote control principle: Infrared pulse

(5-7/8")

300 Hz

Suitable impedance: 4 - 100 ohms

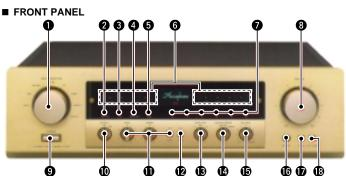
150 mm


22.0 kg (48.5 lbs) in shipping carton

17.5 kg (38.6 lbs) net

Maximum dimensions:

Power supply:





- Input selector
- External preamplifier selector button a
- 2ch/6ch selector button 0
- 4 Mixdown on/off button
- Preset level control bypass button
- 0 Function LED indicators
- Channel preset level controls 0
- 0 Volume control
- 0 Power switch
- Output on/off switch
- Ð Bass/treble control, TONE ON/OFF button
- Compensator on/off button
- Tape copy switch Tape recorder switch
- **(** Balance control
- **1**3 Headphone jack
- Ø Stereo/mono selector

- Attenuator
- Line inputs

(LINE 1 and 2 are 6-channel inputs)

Tape recorder record/play connectors

Unbalanced output connectors (6 channels)

External preamplifier inputs (unbalanced)

CD/LINE balanced input connectors

Balanced output connectors (6 channels) External preamplifier inputs

(balanced) AC power supply connector\*

#### Remarks

★ This product is available in versions for 120/230 V AC. Make sure that the voltage shown on the rear panel matches

★ The shape of the AC inlet, and plug of the supplied power cord depends on the voltage rating and destination country.

### 2-channel (stereo) playback

Except for LINE 1 and 2, all inputs are 2-channel inputs, so no special steps are necessary For LINE 1 or 2, connect the source to the LEFT and RIGHT connectors and set the 6-CH button to OFF (LED out).

- The input from any option board installed in slot OPTION 1 or 2 also is handled in 2-channel mode.
- The mixdown (DOWN MIX) and PASS functions cannot be used.
- · All preset level controls are bypassed.

#### Supplied accessories: • Power cord

- Audio cable with plugs L-10G (1 set)
- Remote commander RC-20


#### 6-channel (5.1ch) playback

Set the input selector to LINE 1 or LINE 2, and set the 6-CH button to ON (LED lit) The following functions (① - ③) operate only on the Left/Right channel:

TONE, COMP, TAPE COPY, TAPE RECORDER, BALANCE, PHONES, MONO, ATT

When using an active subwoofer with built-in power amplifier, directly connect the "D" output

of the CX-260 to the input of the subwoofer, using an audio cable with plugs.



PRINTED IN JAPAN D015Y 851-0117-00 (AD1) http://www.accuphase.com/